

Andy Beardmore

University of Leicester

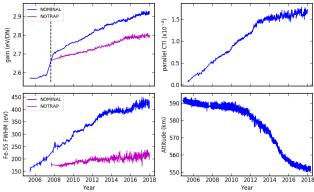
IACHEC14, 2019-05-20



Swift-XRT Gain & CTI



2/14



- XRT gain (top left) and parallel CTI (top right), estimated from four Fe-55 'corner' sources
 - Parallel CTI increased steadily until 2012, then slowed down
- Fe-55 FWHM (bottom left) for corner source closest to readout (blue: whole source; magenta: trap-free columns)
- Decline in Swift's altitude (bottom right) correlated with CTI
 reduction in radiation damage at slightly lower altitudes (\$\leq\$ 580km)
 - apb (UoL) XRT Cal IACHEC14, 2019-05-20



Charge Trap Mapping



- \bullet After \sim 3 years, CTI became more and more dominated by the formation of deep charge traps in individual pixels (in PC mode)
- Since 2009, the location and depth of traps have been mapped \sim yearly using Si-K α line in the Tycho & Cas A SNRs

 \bullet PC mode : 15 \times 20ks on Tycho

WT mode: 6 × 10ks on Cas A

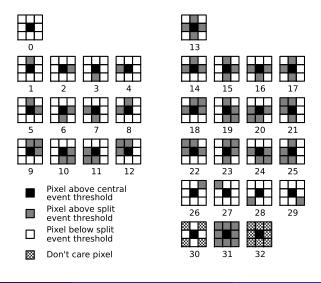
• Energy dependent corrections $\propto (E/E_{break})^{\alpha}$ then applied on top of gain/CTI correction





PC Mode Grades - Reminder



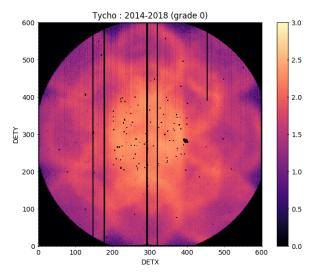






PC Trap Mapping



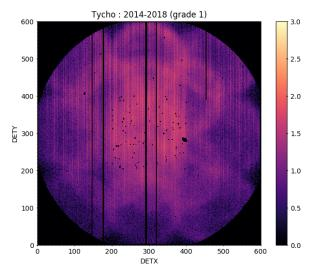






PC Trap Mapping









Tycho - PC grade statistics



• Ratio of grade n to grade 0 - 12

Date	0	1	2	3	4
2010-02	0.790	0.094	0.018	0.059	0.018
2012-08	0.775	0.113	0.017	0.058	0.017
2014-08	0.772	0.116	0.017	0.058	0.017
2015-08	0.732	0.155	0.017	0.057	0.017
2016-08	0.737	0.149	0.017	0.057	0.017
2017-08	0.730	0.160	0.016	0.056	0.016
2018-08	0.722	0.168	0.016	0.056	0.016

- Grade migration from $0 \rightarrow 1$
 - \bullet Emission of charge from traps \to trailing charge effects in PC
- Grades 3, 2 & 4 are relativey well behaved
- Grades 5–12 total less than 3 per cent at Si-K α
- Advice: use grade 0 4 or 0 12 to counter loss of QE in grade 0 in PC mode



PC - Example Columns

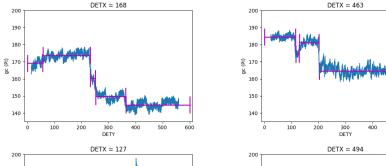


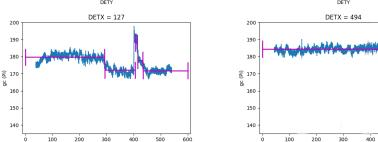
500

600

600

500





Trap locations now identified by Bayesian block algorithm

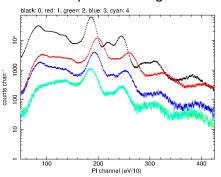
DETY



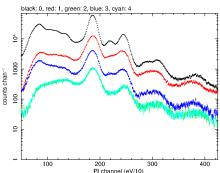
Grade Dependent Trap Corrections



Same trap offsets all grades



Grade dependent trap offsets

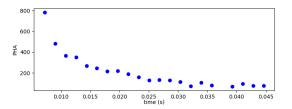


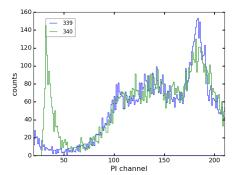
- Grade dependent PC mode trap corrections implemented in next release of XBTCALCPI
 - New CALDB gain file to enable them will be released soon





- Trap release timescale comparable to WT readout time
 - Causes 'trailing charge' leaked from deepest charge traps into following readout rows (i.e. time bins)
 - These then appear as additional low E events





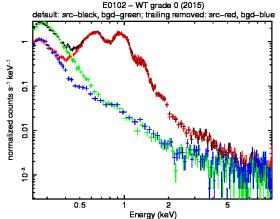


10/14





- XRTWTCORR new subroutine written to identify and remove trailing charge events
- Examples: E0102 (grade 0)



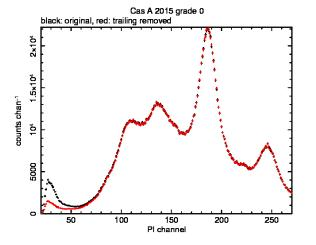
Factor of 2 decrease in background below 0.5 keV







Cas A (grade 0)



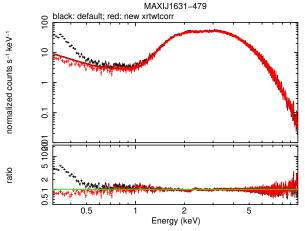


12/14





MAXIJ1631–479 (grade 0)





anh 17... lan... 2010 18:35



Summary



- \bullet CTI degradation (as measured from the corner source Fe-55 data) has eased since \sim 2012
 - Might be related to reduction in radiation damage due to decrease in spacecraft altitude after this time
- New charge trap identification approach used for PC mode
- Updated XRTCALCPI to implement grade dependent trap corrections in PC mode
- Updated XRTWTCORR to implement trailing charge removal
 - Future: investigate adding trailing charge back to main event





Summary



- \bullet CTI degradation (as measured from the corner source Fe-55 data) has eased since \sim 2012
 - Might be related to reduction in radiation damage due to decrease in spacecraft altitude after this time
- New charge trap identification approach used for PC mode
- Updated XRTCALCPI to implement grade dependent trap corrections in PC mode
- Updated XRTWTCORR to implement trailing charge removal
 - Future: investigate adding trailing charge back to main event



• Now where/when are we watching the GoT finale?

